TC-X

Exploded View Drawing and Parts List

Model: TC-X250VT

Model Number: 1H00106MP

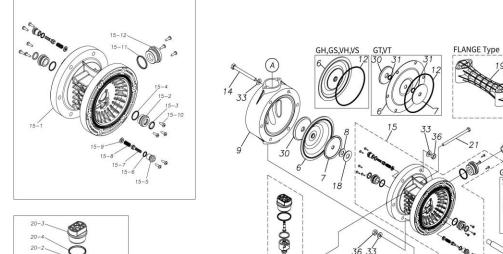
The part list and exploded view drawing as attached below indicate the full list of parts for the above mentioned pump model.

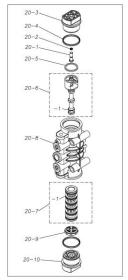
When ordering parts take care to select the correct model pump and required parts. Also be aware that models may change over time as improvements are made so cross-referencing the pumps serial number assembly date and service code are also recommended.

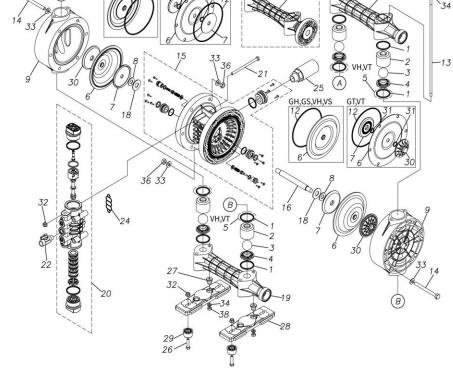
If you require specific spare parts you can also use this form to place your order.

For more information specific to your pump please refer to the pumps Service Book and Operation Manual available separately.

Please contact your Pump Distributor directly for more information.







■ Parts List TC-X250VT 1H00106MP

Ref.No.	Parts No.	Description	Parts Component	Remark
1	9S1TP0044	O RING P-44	4	
2	1H20039KB	VALVE STOPPER	4	
3	1H20019TM	BALL	4	
4	1H20040KM	VALVE SEAT	4	
5	9S1TP0042	O RING P-42	4	
6	1H20028T5	DIAPHRAGM	2	
7	1H20026TM	CENTER DISK	2	
9	1H20042KM	OUT CHAMBER	2	
12	9S1BG0145	O RING G-145	2	
13	1H30052MM	TIE ROD	4	
14	9B1291001	BOLT M10×110	12	
15	1H10003MK	BODY ASSEMBLY	1	

Ref.No.	Parts No.	Description	Parts Component	Remark
15-1	1H10035MK	BODY ECO RING ASSEMBLY	1	
15-2	1H30018MM	THROAT BEARING	2	
15-3	9S2BA0018	PACKING	2	
15-4	9S1BJ2023	O RING JASO-2023	2	
15-5	1H30019MM	PILOT VALVE SEAT	2	The parts of #15 are available with a set as
15-6	9S1BP0011	O RING P-11	2	[1H10003MK:BODY ASSEMBLY]. This is also available individually.
15-7	1H10009MK	PILOT VALVE ASSEMBLY	2	·
15-8	1H30020MM	SPRING	2	
15-9	1H30021MB	SPRING SEAT	2	
15-10	9T7225016	SCREW M5 × 16	13	
15-11	9S1BG0035	O RING G-35	1	
		BUSHING		
15-12	1H30022MP	CENTER ROD	1	
16	1H20037MM		1	
18	1H30016MB	CUSHION	2	
19	1H20044KP	MANIFOLD	2	
20	1H10004MP	MAIN VALVE ASSEMBLY	1	
20-1	1H30028MM	RESET BUTTON	1	
20-2	9S1BP0005	O RING P-5	1	TI
20-3	1H30029MB	CAP A	1	The parts of #20 are available with a set as [1H10004MP:MAIN VALVE ASSEMBLY]. This
20-4	9S1BP0045	O RING P-45	2	is also available individually.
20-5	1H30032MB	PACKING	1	
20-6	1H10002MK	C SPOOL ASSEMBLY (Looped C®)	1	
20-6-1	1H30023MM	SEAL RING	5	The parts of #20-6 are available with a set as
20-7	1H10006MK	SLEEVE ASSEMBLY	1	The parts of #20 are available with a set as [1H10004MP: MAIN VALVE ASSEMBLY]. This is also available individually.
20-7-1	9S1BJ2030	O RING JASO-2030	6	The parts of #20-7 are available with a set as [1H10006MK:SLEEVE ASSEMBLY]. This is also available individually.
20-8	1H10007MP	VALVE BODY ASSEMBLY	1	The parts of #20 are available with a set as [1H10004MP:MAIN VALVE ASSEMBLY]. This is also available individually.
20-9	1H30030MB	CUSHION	1	
20-10	1H30031MB	CAP B	1	
21	9B1290800	BOLT M8×130	4	
22	1H90002MP	BALL VALVE	1	
24	1H30017MB	VALVE BODY GASKET	1	
47		SILENCER	1	
25	1H90003MK		1	
	9B1210835	BOLT M8 × 35	4	
25 26	9B1210835	BOLT M8 × 35 SPACER		
25 26 27	9B1210835 1H30058MB		4	
25 26 27 28	9B1210835 1H30058MB 1H30054MB	SPACER BASE	4 2	
25 26 27 28 29	9B1210835 1H30058MB 1H30054MB 1H30055MB	SPACER BASE RUBBER FEET	4 2 4	
25 26 27 28 29 30	9B1210835 1H30058MB 1H30054MB 1H30055MB 1H20046KM	SPACER BASE RUBBER FEET CENTER DISK	4 2 4 2	
25 26 27 28 29 30 31	9B1210835 1H30058MB 1H30054MB 1H30055MB 1H20046KM 9S1TP0014	SPACER BASE RUBBER FEET CENTER DISK O RING P-14	4 2 4 2 4	
25 26 27 28 29 30	9B1210835 1H30058MB 1H30054MB 1H30055MB 1H20046KM	SPACER BASE RUBBER FEET CENTER DISK	4 2 4 2	

Ref.No.	Parts No.	Description	Parts Component	Remark
36	9N1611000	NUT M10	12	
38	9N1610800	NUT M8	8	