# TC-X

## Exploded View Drawing and Parts List

### Model: TC-X250GS

Model Number: 1H00096MP

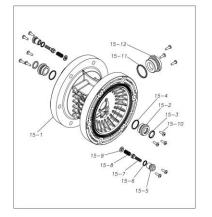
The part list and exploded view drawing as attached below indicate the full list of parts for the above mentioned pump model.

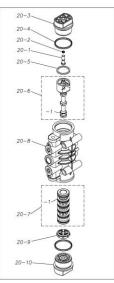
When ordering parts take care to select the correct model pump and required parts. Also be aware that models may change over time as improvements are made so crossreferencing the pumps serial number assembly date and service code are also recommended.

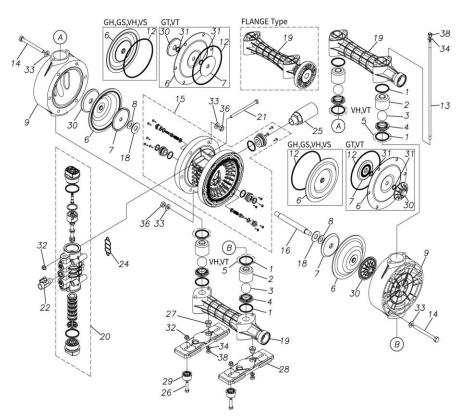
If you require specific spare parts you can also use this form to place your order.

For more information specific to your pump please refer to the pumps Service Book and Operation Manual available separately.

Please contact your Pump Distributor directly for more information.







Parts List

#### TC-X250GS

1H00096MP

Ref.No.	Parts No.	Description	Parts Component	Remark
1	9S1EP0044	O RING P-44	8	
2	1H20039PB	VALVE STOPPER	4	
3	1H20018EB	BALL	4	
4	1H20040PM	VALVE SEAT	4	
6	1H20030SB	DIAPHRAGM	2	
7	1H20022MM	CENTER DISK	2	
8	9W1211400	WASHER M14	2	
9	1H20042PM	OUT CHAMBER	2	
12	9S1BG0145	O RING G-145	2	
13	1H30052MM	TIE ROD	4	
14	9B1291001	BOLT M10×110	12	
15	1H10003MK	BODY ASSEMBLY	1	

#### TC-X250GS

#### 1H00096MP

Ref.No.	Parts No.	Description	Parts Component	Remark
15-1	1H10035MK	BODY ECO RING ASSEMBLY	1	-
15-2	1H30018MM	THROAT BEARING	2	
15-3	9S2BA0018	PACKING	2	
15-4	9S1BJ2023	O RING JASO-2023	2	
15-5	1H30019MM	PILOT VALVE SEAT	2	The parts of #15 are available with a set as [1H10003MK:BODY ASSEMBLY]. This is also
15-6	9S1BP0011	O RING P-11	2	available individually.
15-7	1H10009MK	PILOT VALVE ASSEMBLY	2	
15-8	1H30020MM	SPRING	2	-
15-9	1H30021MB	SPRING SEAT	2	
15-10	9T7225016	SCREW M5 × 16	13	
15-11	9S1BG0035	O RING G-35	1	
15-12	1H30022MP	BUSHING	1	-
16	1H20037MM	CENTER ROD	1	
18	1H30016MB	CUSHION	2	
19	1H20044PP	MANIFOLD	2	
20	1H10004MP	MAIN VALVE ASSEMBLY	1	
20-1	1H30028MM	RESET BUTTON	1	
20-2	9S1BP0005	O RING P-5	1	1
20-3	1H30029MB	CAP A	1	The parts of #20 are available with a set as
20-4	9S1BP0045	0 RING P-45	2	[1H10004MP:MAIN VALVE ASSEMBLY]. This is also available individually.
20 4	1H30032MB	PACKING	1	
20-5	1H10002MK	C SPOOL ASSEMBLY (Looped C®)	1	-
20-6-1	1H30023MM	SEAL RING	5	The parts of #20-6 are available with a set as
20-7	1H10006MK	SLEEVE ASSEMBLY	1	[1H10002MK:C SPOOL ASSEMBLY (Looped C®)]. This is also available individually. The parts of #20 are available with a set as
				[1H10004MP:MAIN VALVE ASSEMBLY]. This is also available individually.
20-7-1	9S1BJ2030	O RING JASO-2030	6	The parts of #20-7 are available with a set as [1H10006MK : SLEEVE ASSEMBLY]. This is also available individually.
20-8	1H10007MP	VALVE BODY ASSEMBLY	1	The parts of #20 are available with a set as [1H10004MP : MAIN VALVE ASSEMBLY]. This is also available individually.
20-9	1H30030MB	CUSHION	1	
20-10	1H30031MB	САР В	1	
21	9B1290800	BOLT M8 × 130	4	
22	1H90002MP	BALL VALVE	1	
24	1H30017MB	VALVE BODY GASKET	1	
	1H90003MK	SILENCER	1	
25	9B1210835	BOLT M8 × 35	4	
25 26			4	
	1H30058MB	SPACER	1 7	
26 27		BASE		
26 27 28	1H30054MB		2	
26 27 28 29	1H30054MB 1H30055MB	BASE	2 4	
26 27 28 29 30	1H30054MB 1H30055MB 1H20045PM	BASE RUBBER FEET	2 4 2	
26 27 28 29 30 32	1H30054MB 1H30055MB 1H20045PM 9N2210800	BASE RUBBER FEET CENTER DISK	2 4 2 8	
26 27 28 29 30	1H30054MB 1H30055MB 1H20045PM	BASE RUBBER FEET CENTER DISK NUT M8	2 4 2	

#### Parts List

TC-X250GS

Ref.№.	Parts No.	Description	Parts Component	Remark
38	9N1610800	NUT M8	8	